

Specification Sheet

COVE 120V 120V LED Fixture

120V linear light for bright, even cove lighting and general illumination. Field switchable between five built-in CCT options.

Project Notes









FEATURES

- Five field-selectable CCTs: 2700K, 3000K, 3500K, 4000K, and 5000K
- 120VAC no drivers needed
- TRIAC and ELV dimming down to 5%
- · Link multiple fixtures for long runs
- Simple installation
- · Diffused lighting with no hot spots



ORDERING CODES

Luminaire Only

Diode LED	Voltage	Model	Length	Color
DI				
	120V	COVE	12 (12 in.) 18 (18 in.) 24 (24 in.) 32 (32 in.)	WH (White)

RECOMMENDED DIMMERS

Inquire for Dimmers not listed

• LUTRON: Ariadni - AYCL-153P LUTRON: Diva - DVCL-153-P LUTRON: Maestro - MA-PRO LUTRON: Nova T* CL - NTCL 250 LUTRON: Radio RA2 - RRD-PRO LUTRON: DVRP-253P LUTRON: LECL-153PH LUTRON: MSCL-OP153M

LUTRON: RCL-153PNL

- LEVITON: Decora DSE06-10Z
- LEGRAND: RHCL450PTC COOPER: DUL06P-C2 COOPER: RF9640-ND

COOPER: SUF7

• LEVITON: DDMX1

LEVITON: DSL06-1LZ

- COOPER: VSUL06D • LUTRON: Ariadni - AYCL-153P
- LUTRON: Maestro MACL-153M LUTRON: Maestro - MA-PRO

- LUTRON: LECL-153PH
- LUTRON: MSCL-OP153M
 - LUTRON: RCL-153PNL
 - LEVITON: Decora DSE06-10Z
 - LEVITON: Sureslide 6674-P
 - LEVITON: Illumitech IPE04-1LZ
 - LEVITON: Illumitech IPE06-1LZ
 - LEVITON: 6674

 - LEVITON: DSL06-1LZ
 - LEGRAND: RH703PTUTC

120V COVE - SPECIFICATION TABLE

Models	120V-COVE-12	120V-COVE-18	120V-COVE-24	120V-COVE-32
Voltage	120VAC	120VAC	120VAC	120VAC
Wattage	7W	10W	13.5W	17W
Lumens 2700K-5000K	2700K: 536.2 Lm. 3000K: 550 Lm. 3500K: 575.4 Lm. 4000K: 581.2 Lm. 5000K: 563.7 Lm.	2700K: 746.8 Lm. 3000K: 776.7 Lm. 3500: 811.3 Lm. 4000K: 811.0 Lm. 5000K: 783.2 Lm.	2700K: 958.3 Lm. 3000K: 986.3 Lm. 3500K: 1042.3 Lm. 4000K: 1052.3 Lm. 5000K: 1017.4 Lm.	2700K: 1201.3 Lm. 3000K: 1228.1 Lm. 3500K: 1272.6 Lm. 4000K: 1291.6 Lm. 5000K: 1254.6 Lm.
Dimmable	Yes	Yes	Yes	Yes
Max Run (ft.)	300W	300W	300W	300W
CRI	90+	90+	90+	90+
Dimensions	12 × 1.11 × 1.01 in. (L x W x H)	18.03 × 1.11 × 1.01 in. (L x W x H)	24.02 × 1.11 × 1.01 in. (L x W x H)	32 × 1.11 × 1.01 in. (L x W x H)
Included Accessories	2 Rotating Mounting Clips, & 1 End-to-End Connector	2 Rotating Mounting Clips, & 1 End-to-End Connector	2 Rotating Mounting Clips, & 1 End-to-End Connector	2 Rotating Mounting Clips, & 1 End-to-End Connector
TM-30 (LM-80)	>50,000 hours	>50,000 hours	>50,000 hours	>50,000 hours
Environment	Indoor / Damp Location (IP20)	Indoor / Damp Location (IP20)	Indoor / Damp Location (IP20)	Indoor / Damp Location (IP20)
Ambient Temperature	-4 ~ 122°F (-20 ~ 50°C)	-4 ~ 122°F (-20 ~ 50°C)	-4 ~ 122°F (-20 ~ 50°C)	-4 ~ 122°F (-20 ~ 50°C)
Operating Temperature	-4 ~ 176°F (-20 ~ 80°C)	-4 ~ 176°F (-20 ~ 80°C)	-4 ~ 176°F (-20 ~ 80°C)	-4 ~ 176°F (-20 ~ 80°C)
Certification	ETL Listed	ETL Listed	ETL Listed	ETL Listed
Warranty	5 Year	5 Year	5 Year	5 Year



Specification Sheet

COVE 120V 120V LED Fixture

120V linear light for bright, even cove lighting and general illumination. Field switchable between five built-in CCT options.

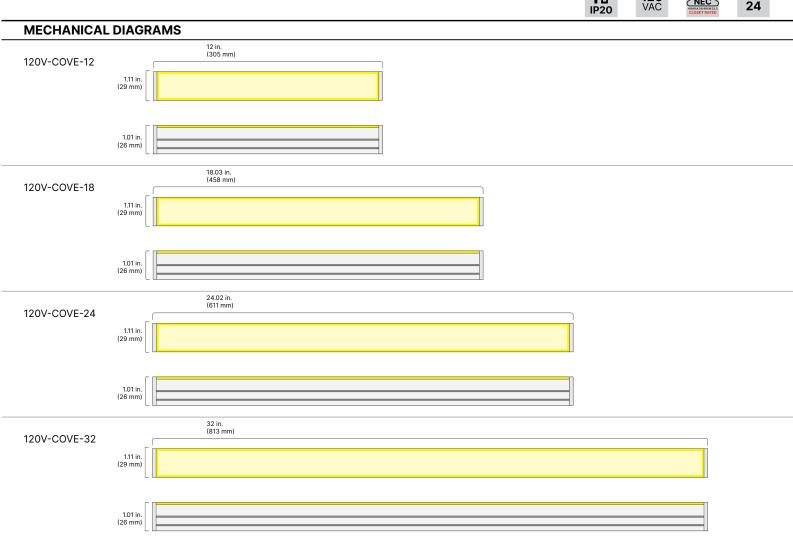
Date
Project Notes













Specification Sheet

COVE 120V 120V LED Fixture

120V linear light for bright, even cove lighting and general illumination. Field switchable between five built-in CCT options.

Project Notes





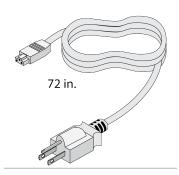




ACCESSORIES

DI-COVE-ACPWR-72-WH

COVE LED Switchable Fixture AC Power Plug, White, 72



DI-COVE-HWSPL-72-WH

COVE 72 in, Hardwired Splice Connector



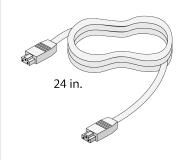
DI-COVE-EXT-12-WH

COVE 12 in. Jumper Cable



DI-COVE-EXT-24-WH

COVE 24 in. Jumper Cable



DI-COVE-HW-JBOX

COVE Junction Box



DI-COVE-ECONN-WH

COVE End-to-End Connector (1 in.)



- $\bullet \qquad \text{Lumen value measured in accordance to IES LM-80-08. LED chips have a luminous flux range with a tolerance of +/- <math>5\%$.}
- Each maximum run requires a dedicated power feed from the driver. Do not extend beyond the recommended maximum run length. Max run may exceed Class 2 limit. Actual wattage may differ from calculated wattage due to voltage drop across run.
- Do not install product in an environment outside the listed ambient temperature. Exceeding the maximum ambient temperature may damage LED chips, reduce the total lamp life, lumen output, and/or adversely impact color consistency.
- Actual efficacy value is dependent to specified LED driver (power supply). An estimated efficacy value can be calculated as follows: Lumen value divided by average power consumption per foot.
- Operating temperature is measured according to the minimum and maximum ambient temperature environment.



Specification Sheet

COVE 120V 120V LED Fixture

120V linear light for bright, even cove lighting and general illumination. Field switchable between five built-in CCT options.

Date			









CERTIFICATIONS

Safety

- ETL Listed Hard-Wired Luminaire (United States & Canada). Conforms to UL std. 1598, Luminaires. Certified to CSA std. C22.2 No. 9.0
- Approved for storage areas of clothes closets per NEC 410.16.A.3 and 410.16.C.5

Performance

- Can be used to comply with TITLE 24 Part 6 High efficacy LED requirements JA8-2016-E
- LED chip data measured in accordance to IES LM-80-08
- . Photometric & Colorimetry data measured in accordance to IES LM-79-08, in Elemental LED's Innovation Lab.

Safety / Warnings / Disclosures

- 1. Install in accordance with national and local electrical code regulations
- 2. This product is intended to be installed and serviced by a qualified, licensed electrician.
- Only use copper wiring. Use wires rated for at least 176°F (80°C) and certified for use with external connection of electrical equipment.
- Each maximum run requires a dedicated power feed from the driver. Do not extend beyond the recommended maximum run length.
- Tape light, attached wire leads, and additional extension cables, connectors, etc., are not rated for in-wall installation unless otherwise noted. Tape light and attached wire leads are field-cuttable.
- Ensure applicable wire is installed between driver, fixture, and any controls in-between. When choosing wire, 6. factor in voltage drop, amperage rating, and type (in-wall rated, wet location rated, etc.). Inadequate wire installation could overheat wires, and cause fire.
- 7. Do not install in environment where LED chips are exposed to direct sunlight as damage to the phosphor will occur.
- 8. Do not install in environment where excessive heat may exist (ex. close proximity to fireplace, etc.) See Ambient Temperature ratings
- Do not install indoor LED tape light products in outdoor / wet location environments. Only wet location tape light models are rated for outdoor / wet locations.
- 10. Do not modify product beyond instructions or warranty will be void.
- Tape light must be handled with care. Excessive handling, bending, and pressure may damage the product, voiding the warranty.
- 12. Actual color may vary from what is pictured on this sheet and other print materials due to the limitations of photographic processes.
- We reserve the right to modify and improve the design of our fixtures without prior notice. We cannot guarantee to 13. match existing installed fixtures for subsequent orders or replacements in regards to product appearance, CCT, or lumen output.

WARRANTY

Limited Warranty

• 5 Years

Project Notes

This warranty does not include the additional accessories referenced in this specification sheet. Complete warranty details for fixtures and additional accessories are available at www.diodeled.com/limited-warranty/ within the Policies section. For warranty related questions please contact product support.

Consumer's Acknowledgment

Elemental LED, Inc. stands behind its products when they are used properly and according to our specifications. By purchasing our products, the purchaser agrees and acknowledges that lighting design, configuration and installation is a complex process, wherein seemingly minor factors or changes in layout and infield adjustments can have a significant impact on an entire system. Choosing the correct components is essential. Elemental LED is able to work with the original purchaser to make an appropriate product selection to the extent of the limited information that the customer can provide, but it is virtually impossible for Elemental LED to design a system that foresees every unknown factor. For this reason, this Warranty does not cover problems caused by improper design, configuration or installation issues. Any statement from a Elemental LED employee or agent regarding a customer's bill of goods and/or purchase order is NOT an acknowledgment that the products purchased are designed and configured correctly. The purchase agrees and acknowledges that it is the customer's responsibility to adhere strictly to all information contained in the Product Specification Sheets.

There is often more than one way to design, configure and layout an LED lighting application properly to achieve the same lighting effect. Elemental LED strongly recommends that licensed professionals be used in the design and installation of lighting systems that include Elemental LED products. The specifications include important information that a designer and installer should carefully review and strictly follow. Qualified designers and certified and/or licensed installers, with access to the final installation environment, customer goals, and Elemental LED product specifications can make the requisite decisions appropriate for a successful finished lighting application.